

+Texas Metro Highlights

September 2021





Talent Intelligence Solutions

Compensation | Retention | Job Market Forecasts



Unequalled Ease & Accuracy. Unlimited Reporting & Access.



LaborIQ® Index

The proprietary LaborlQ Market Ranking Index identifies and tracks 10 key performance indicators that best measure and rank a local economy's performance. These indicators or variables are present in every market and represent the greatest drivers of a market's economic progress or decline and labor market recovery from the pandemic.

The ranking index provides a strong evaluation of which U.S. cities and metro areas are attracting talent, recouping jobs and those primed for recruiting and hiring.

Texas Metro Areas

Austin-Round Rock, TX

Dallas-Fort Worth-Arlington, TX

Houston-The Woodlands-Sugar Land, TX

San Antonio-New Braunfels, TX

U.S. Labor Market Conditions & Outlook

- Historic-level job openings (10.9 million) and voluntary quits (~4 million)
- The Delta variant will slow near-term hiring, despite business demand
- Early-recovering metros and industries will see more moderate job gains
- The limited availability of talent will be a significant hiring challenge



U.S. Labor Market Highlights

- Monthly job gains likely to remain slower due to COVID-19 impact
- People transitioning between companies will remain high with record number of open jobs
- Return to full employment by early 2023

Jobs to Recover

Unemployment Rate

5.3M

3.5% below pre-pandemic total employment

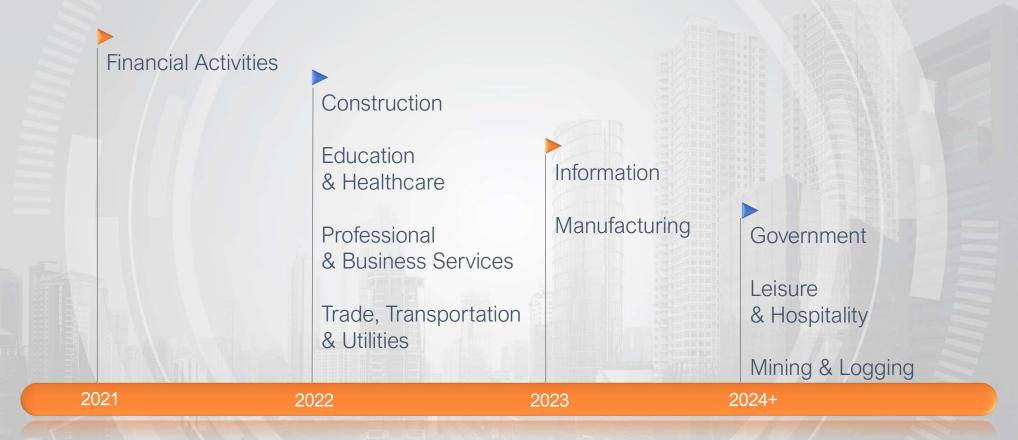
5.2%

Down from peak of 14.8% in April 2020





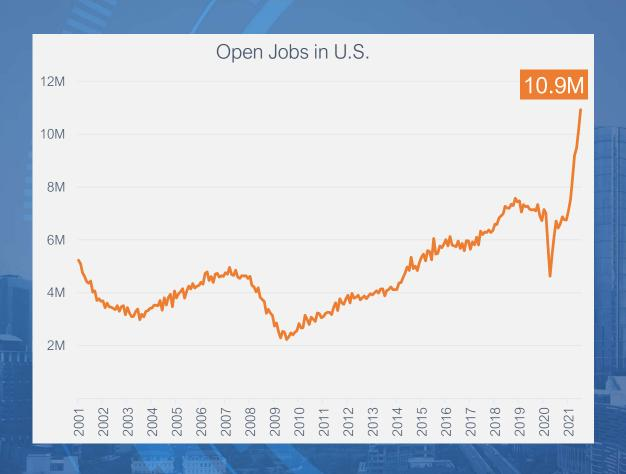
Year of U.S. Job Recovery by Industry





Source: LaborIQ®

Are you trying to fill open jobs? So is everybody else!



JOB OPENINGS BY INDUSTRY

1.8M Professional & Business

1.8M Healthcare

1.6M Restaurants & Hotels

1.1M Retail Trade

889K Manufacturing

321K Construction



Transition of Talent Continues; Voluntary Quits Skyrocket

4.0 million people quit in July (2.7% of employment base)

11.5 million quits from May - July

Pace nearly double the rate after 2009 recession

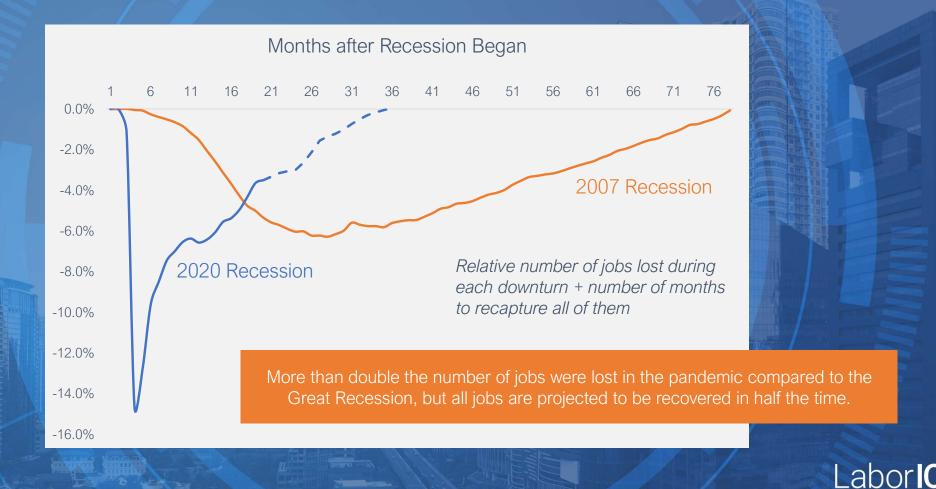


Sources: LaborIQ®; Bureau of Labor Statistics; *2021 data is average through July



Job Loss & Recovery vs Great Recession

Sources: LaborIQ®; Bureau of Labor Statistics



National Headlines | Industries & Occupations

Industries

Financial Activities leads the recovery with only0.3% of jobs left to recoup

Leisure & Hospitality represents 32% of U.S. jobs left to recover

Occupations

Unemployment Rates

1.5% Tech jobs

7.5% Service jobs



National Labor Market **Job Gains**



BY INDUSTRY | AUGUST 2021

GOODS-PRODUCING SECTORS

MANUFACTURING 37,000

MINING & LOGGING

-3,000 6,000

SERVICE-PROVIDING SECTORS

PROFESSIONAL & BUSINESS SERVICES

74,000

INFORMATION

17,000

EDUCATION & HEALTH

35,000

FINANCIAL ACTIVITIES

16,000

GOVERNMENT

-8,000

CONSTRUCTION

TRADE, TRANSPORTATION & UTILITIES

24,000

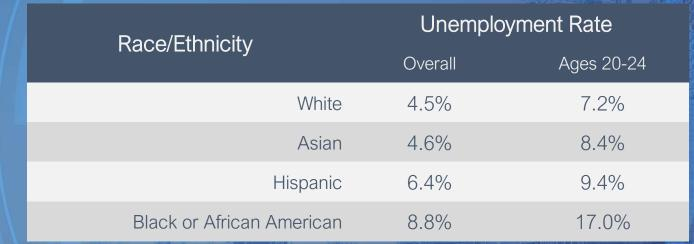
LEISURE & HOSPITALITY

Despite overall disappointing job gains in August, these industries still made significant progress recouping jobs.



Sources: LaborIQ®; Bureau of Labor Statistics







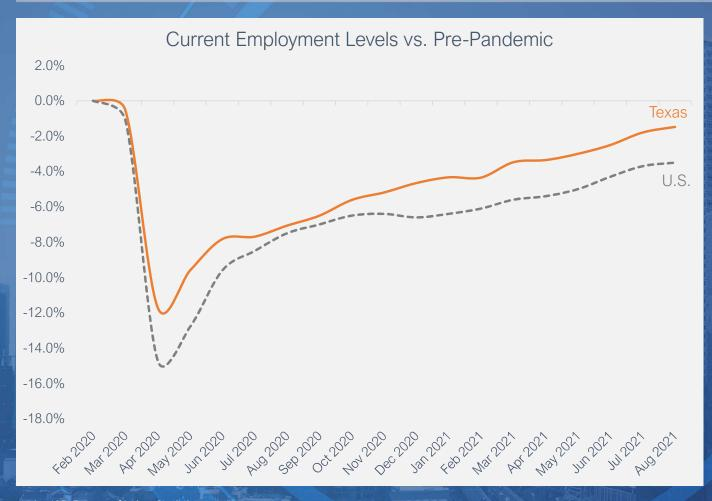


Occupation	Unemployment Rate	
Legal	1.4%	
Tech	1.5%	
Healthcare	2.0%	
Service	7.5%	
Transportation & Material Moving	8.2%	





Texas Jobs Recovery Outpacing U.S. Average



- Texas is one of the leading states for jobs recovery
- Texas employment declined 11.7% and is now within 2% of pre-pandemic levels
- National employment declined 14.7% and is now within 4% of pre-pandemic levels



Sources: LaborIQ®; Bureau of Labor Statistics

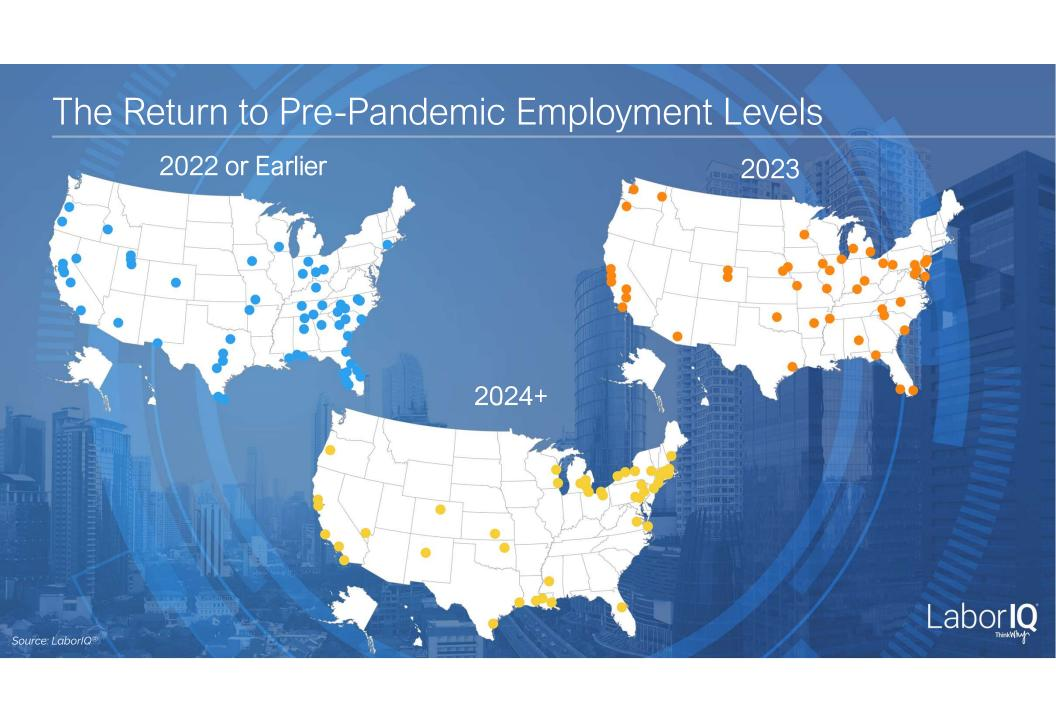
Recovery Timeline | U.S. & Key State Metros

2021	2022	2023	2024	2025+
Austin ♦	Atlanta	Chicago	Boston	New Orleans
Phoenix	Charlotte	Denver	Corpus Christi	
Salt Lake City	Dallas ♦	Houston ◆	Las Vegas	
	El Paso	Minneapolis	Los Angeles	
	Nashville	U.S.	New York	
	San Antonio ◆	Washington, D.C.	Orlando	
			San Francisco	

Metro is featured in LaborIQ® Texas Metro Highlights

Texas metros are on the front-end of the recovery, relative to many other U.S. locations





Labor Market Highlights | Austin, Texas



- Of the 50 largest metros, Austin is 1 of 3 that has already recovered all jobs
- Highest working-age population growth suggests the supply of talent will grow at a faster pace in Austin than anywhere in the U.S. the next five years
- Some industries recovered before the end of 2020 rare for anywhere in the U.S. – which shows the strength of Austin's labor market

Index Ranking

Ranking All Jobs Recovered!

3

Out of 150 metros; Ranked 9 a year ago +0.6K

0.1% above pre-pandemic total employment





Year of Job Recovery by Industry | Austin, Texas





Labor Market Highlights | Dallas, Texas

• Top ranked in LaborIQ® Index



- Many subsectors have fully recovered and are now expanding which suggests business revenues are healthy and they will continue hiring; sll jobs projected to be recovered by 2022, but that could put a squeeze on talent supply
- Population growth through 2025 is 3x the national average, making it easier to source talent locally

Index Ranking

Jobs to Recover

1

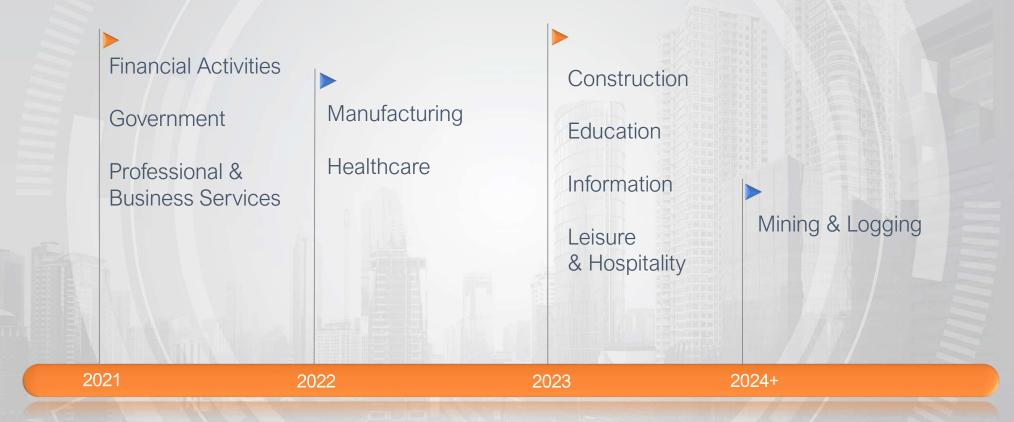
Out of 150 metros; Ranked 7 a year ago 61.6K

1.6% below pre-pandemic total employment





Year of Job Recovery by Industry | Dallas, Texas





Source: LaborIQ®

Labor Market Highlights | Houston, Texas



- Major jump in LaborIQ[®] Index due to job gains
- Almost 200K jobs projected to be added from 2022-2025, meaning there will be a big focus on hiring and attracting talent
- Oil and gas extraction companies remain near employment lows, but consumer demand is increasing

Index Ranking

Jobs to Recover

8

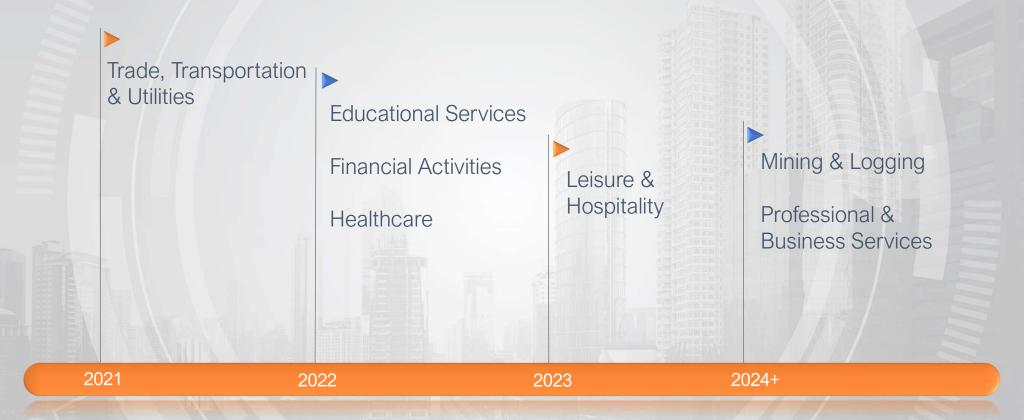
Out of 150 metros; Ranked 49 a year ago 136.9K

4.3% below pre-pandemic total employment





Year of Job Recovery by Industry | Houston, Texas





Source: LaborIQ®

Labor Market Highlights | San Antonio, Texas



- 9th-highest net migration in U.S. means a lot of people will be moving to San Antonio looking for jobs and making it easier to source talent locally
- Professional & Business industry is one of nation's strongest for job creation
- Large population and relatively low salaries compared to other major Texas metros make it a prime candidate for remote work

Index Ranking

Jobs to Recover

24

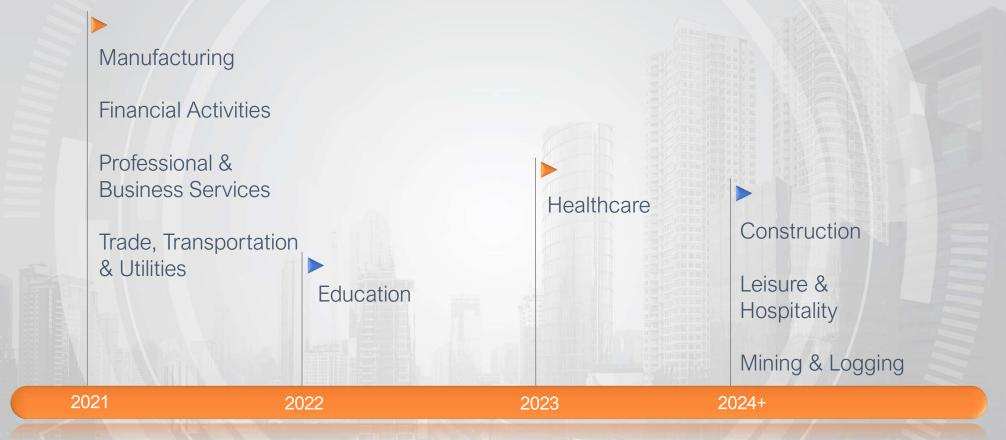
Out of 150 metros; Ranked 68 a year ago 28.3K

2.6% below pre-pandemic total employment





Year of Job Recovery by Industry | San Antonio, Texas





Recommended Salaries by Job Title & Location

	Customer Support Rep	Registered Nurse	Digital Marketing Manager	Senior Accountant	Software Engineer
Austin	\$43	\$80	\$98	\$98	\$118
Dallas	\$44	\$83	\$90	\$109	\$122
Houston	\$46	\$84	\$100	\$113	\$117
San Antonio	\$41	\$77	\$97	\$97	\$122
Los Angeles	\$49	\$116	\$98	\$115	\$132
New York	\$53	\$100	\$121	\$129	\$135

Annual Salary (000s) Based on Bachelor's Degree and 4-6 Years of Experience Salary is lowest across metros listed



